

C€

IMG-100 Inverted Magnetron Gauge

INSTRUCTION MANUAL

Manual No. 699908220

Revision B May 2004



Warranty

Products manufactured by Seller are warranted against defects in materials and workmanship for twelve (12) months from date of shipment thereof to Customer, and Seller's liability under valid warranty claims is limited, at the option of Seller, to repair, replace, or refund an equitable portion of the purchase price of the Product. Items expendable in normal use are not covered by this warranty. All warranty replacement or repair of parts shall be limited to equipment malfunctions which, in the sole opinion of Seller, are due or traceable to defects in original materials or workmanship. All obligations of Seller under this warranty shall cease in the event of abuse, accident, alteration, misuse, or neglect of the equipment. In-warranty repaired or replaced parts are warranted only for the remaining unexpired portion of the original warranty period applicable to the repaired or replaced parts. After expiration of the applicable warranty period, Customer shall be charged at the then current prices for parts, labor, and transportation.

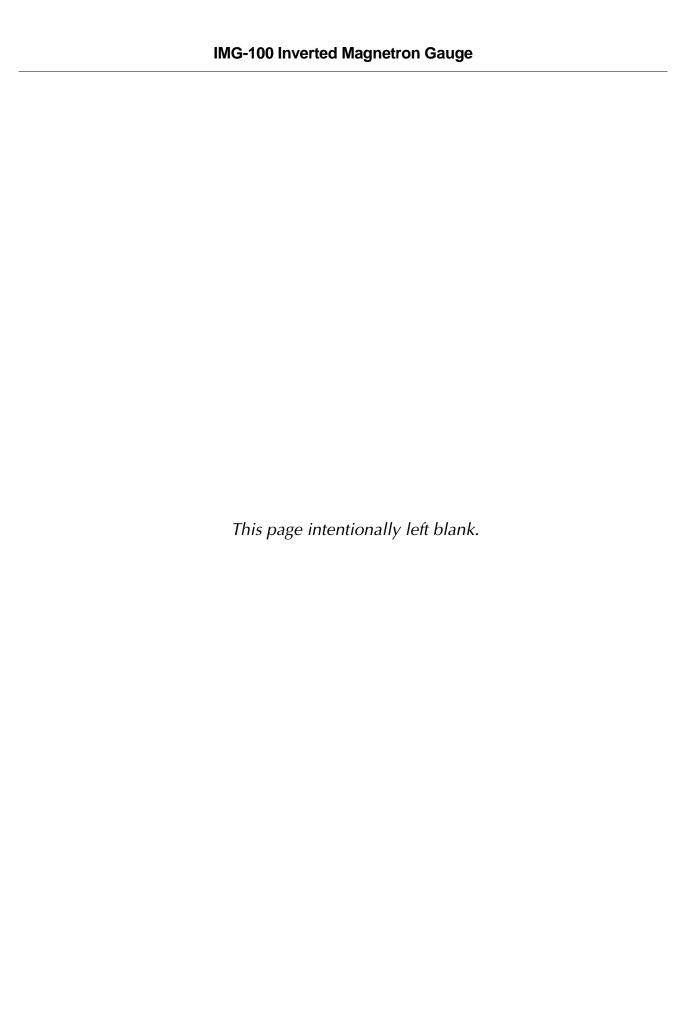
Reasonable care must be used to avoid hazards. Seller expressly disclaims responsibility for loss or damage caused by use of its Products other than in accordance with proper operating procedures. Except as stated herein, Seller makes no warranty, express or implied (either in fact or by operation of law), statutory or otherwise; and, except as stated herein, Seller shall have no liability under any warranty, express or implied (either in fact or by operation of law), statutory or otherwise. Statements made by any person, including representatives of Seller, which are inconsistent or in conflict with the terms of this warranty shall not be binding upon Seller unless reduced to writing and approved by an officer of Seller.

Warranty Replacement and Adjustment

All claims under warranty must be made promptly after occurrence of circumstances giving rise thereto, and must be received within the applicable warranty period by Seller or its authorized representative. Such claims should include the Product serial number, the date of shipment, and a full description of the circumstances giving rise to the claim. Before any Products are returned for repair and/or adjustment, written authorization from Seller or its authorized representative for the return and instructions as to how and where these Products should be returned must be obtained. Any Product returned to Seller for examination shall be prepaid via the means of transportation indicated as acceptable by Seller. Seller reserves the right to reject any warranty claim not promptly reported and any warranty claim on any item that has been altered or has been returned by non-acceptable means of transportation. When any Product is returned for examination and inspection, or for any other reason, Customer shall be responsible for all damage resulting from improper packing or handling, and for loss in transit, notwithstanding any defect or non-conformity in the Product. In all cases, Seller has the sole responsibility for determining the cause and nature of failure, and Seller's determination with regard thereto shall be final.


If it is found that Seller's Product has been returned without cause and is still serviceable, Customer will be notified and the Product returned at Customer's expense; in addition, a charge for testing and examination may be made on Products so returned.

3/1/00



Contents

Preface	vii
Hazard and Safety Information	vii
IMG-100 General Purpose Inverted Magnetron Gauge	1-
Description	1-
Application	1-1
Technical Specifications	
Ordering Information	
Fringe Field Contours	1-4



Declaration of Conformity Konformitätserklärung Déclaration de Conformité Declaración de Conformidad Verklaring de Overeenstemming Dichiarazione di Conformità



We

Wir Agilent, Inc.

Nous Vacuum Products Division
Nosotros 121 Hartwell Avenue

Wij Lexington, MA, 02421-3133 USA

Noi

declare under our sole responsibility that the product, erklären, in alleniniger Verantwortung, daß dieses Produkt, déclarons sous notre seule responsabilité que le produit, declaramos, bajo nuestra sola responsabilidad, que el producto, verklaren onder onze verantwoordelijkheid, dat het product, dichiariamo sotto nostra unica responsabilità, che il prodotto,

IMG-100 Inverted Magnetron Gauge

to which this declaration relates is in conformity with the following standard(s) or other normative documents. auf das sich diese Erklärung bezieht, mit der/den flogenden Norm(en) oder Richtlinie(n) übereinstimmt. auquel se réfère cette déclaration est conforme à la (auz) norme(s) ou au(x) document(s) normatif(s). al que se refiere esta declaración es conforme a la(s) norma(s) u otro(s) documento(s) normativo(s). waamaar deze verklaring verwijst, aan de volende norm(en) of richtlijn(en) beantwoodt. a cui se rifersce questa dichiarazione è conforme alla/e sequente/l norma/o documento/l normativo/i.

EΝ	550	11
----	------------	----

1991 Group 1 Class A ISM emission requirements

EN 61010-1

laboratory use incorporating Amendments Nos 1 and 2.

EN 50082-2

1995 EMC heavy industrial generic immunity standard

Gohn Ehmann

Operations Manager

Vacuum Products Division

Agilent, Inc.

Lexington, Massachusetts, USA

John Ehmann

Preface

Hazard and Safety Information

This product must only be operated and maintained by trained personnel.

This manual uses the following standard safety protocols:

WARNING

Warnings indicate a particular procedure or practice, which if not followed correctly, could lead to serious injury.



CAUTION



Cautions indicate a particular procedure or practice, which if not followed, could cause damage to the equipment.





Notes contain important information.

Before operating or servicing equipment, read and thoroughly understand all operation/maintenance manuals provided by Agilent. Be aware of the hazards associated with this equipment, know how to recognize potentially hazardous conditions, and how to avoid them. Read carefully and strictly observe all cautions and warnings. The consequences of unskilled, improper, or careless operation of the equipment can be serious.

In addition, consult local, state, and national agencies regarding specific requirements and regulations. Address any safety, operation, and/or maintenance questions to your nearest Agilent office.

Grounding the IMG-100 Inverted Magnetron Gauge Controller

Be certain that the IMG-100 Inverted Magnetron Gauge Controller and vacuum system are separately grounded to a common ground.

WARNING



- □ Do not place a ground wire between the vacuum chamber and the controller chassis; large continuous currents could flow through it.
- □ Personnel can be killed by high voltages (160 to 900 V may be present in an improperly grounded system).
- ☐ Make absolutely sure that the vacuum system is grounded as shown in Figure 1.
- ☐ Test the system ground to be sure that it is complete and capable of supporting at least 10 A.

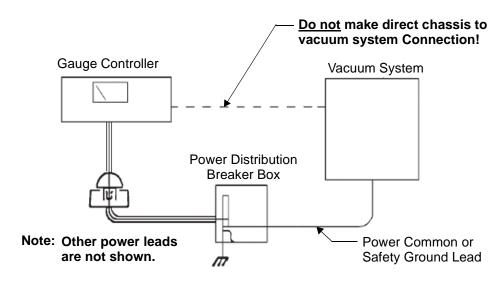


Figure 1 Ion Gauge and Vacuum System Connections

Use with Combustibles and Mixtures

WARNING



As with all ionization gauges, this device is not intrinsically safe. Exercise extreme care when using this vacuum gauge while pumping or backfilling a system or in any other system condition which contains combustible gases or mixtures. The filament, the end of a hot filament ion gauge and the high voltage discharge of a cold cathode gauge can be ignition sources.

When such a gas or mixture is present, do not turn on any such vacuum gauge. Failure to follow this instruction could result in serious injury to personnel and damage to equipment.

Vacuum Equipment and Cleanliness

Cleanliness is vital when servicing any vacuum equipment.

CAUTION

Do not use silicone oil or silicone grease.



Use powder-free butyl or polycarbonate gloves to prevent skin oils from getting on vacuum surfaces.

Do not clean any aluminum parts with Alconox. Alconox is not compatible with aluminum and will cause damage.

NOTE



Normally, it is unnecessary to use vacuum grease. However, if it must be used, do not use silicone types, and use it sparingly. Apiezon L grease is recommended (Agilent Part Number 695400004).

EMC Warnings

EN 55022 Class A Warning

This is a Class A product. In a domestic environment this product may cause radio interference. In such cases, the user will be required to correct the interference at his own expense.

FCC

This device complies with Part 15 of the FCC rules. Operation is subject to the following two conditions: (1) This device may not cause harmful interference, and (2) this device must accept any interference received, including interference that may cause undesirable operation.




The equipment has been tested and found to comply with the limits for a Class A digital device, pursuant to Part 15 of the FCC rules. These limits are designed to provide reasonable protection against harmful interference when the equipment is operated in a commercial environment. This equipment generates, uses, and can radiate radio frequency energy and, if not installed and used in accordance with the instruction manual, may cause harmful interference to radio communications. Operation of this equipment in a residential area is also likely to cause harmful radio communications interference in which case, the user will be required to correct the interference at his own expense.

Contacting Agilent

In the United States, you can contact Agilent Customer Service at 1-800-882-7426. See the back cover of this manual for a listing of our sales and service offices.

Visit our web site at: http://www.chem.agilent.com/en-US/Products/Instruments/vacuum/pages/default.aspx.



IMG-100 General Purpose Inverted Magnetron Gauge

Description

The IMG-100 is a 1" diameter inverted magnetron cold cathode ionization gauge that measures vacuum pressure from 1 mT to 5×10^{-9} T.

Advantages include:

- ☐ An inverted magnetron design that ensures fast, reliable starting and good linearity throughout the pressure range as compared to traditional cold cathode/magnetron type gauges.
- ☐ Minimized outgassing at high vacuum due to temperature increases because there is no hot filament.
- ☐ Greater ruggedness with the IMG-100 than Bayard-Alpert type gauges because there is no delicate filament to break or burnout due to high-pressure exposure.
- ☐ An all-welded stainless steel shell that is virtually unbreakable compared to that of typical glass Bayard-Alpert gauges.
- □ A lack of excess electrons, photons, and heat which can be important is some applications.

A standard SHV connector and coaxial cable provides for a safe, easy connection to a Multi-Gauge. Attachment to the vacuum system is made using either a KF or ConFlat flange. All materials exposed to the vacuum system are high vacuum compatible with no elastomers used in IMG-100 construction.

Application

Use the IMG-100 wherever an extremely rugged high vacuum gauge is desired or where the presence of stray electrons and photons can cause problems in the vacuum system. While the inverted magnetron design ensures good linearity as compared to a standard cold cathode type gauge, the IMG-100, like other cold cathode type gauges, is generally not as stable and linear as a well-maintained Bayard-Alpert type.

The IMG-100 with CFF handles bakeout temperatures of up to 150 °C, with the cable unplugged. The temperature limit of the KF versions depends on the O-ring material and the clamp used.

Due to the IMG-100 start time, no specific starting accessory is required under normal conditions. However, very cold temperatures and contamination build-up can result in extended starting times, especially at high vacuum.

As with all cold cathode devices, the magnet generates a field external to the device. When installing the IMG-100, follow these guidelines (Figure 1-1):

- □ Do not mount the IMG-100 closer than a few inches to any magnetic material.
- ☐ If no magnetic force from the IMG-100 can be felt, it is sufficiently far away.
- ☐ Exercise care in mounting and handling to prevent the gauge from contacting other objects.
- ☐ Avoid rough handling or prolonged contact with the metal surface which can cause a decrease in magnet strength and result in a calibration change.

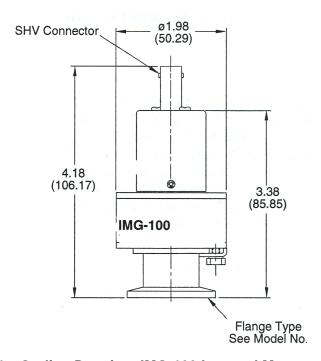


Figure 1-1 Outline Drawing, IMG-100 Inverted Magnetron Gauge

The calibration of the IMG-100 may be maintained under the STARRS service program. STARRS allows simple, periodic service and calibration for all of your Agilent gauging equipment. Contact Agilent Customer Service at 1 800 882 7426 for more information on the STARRS program.

Technical Specifications

Table 1-1 lists the gauge technical specifications.

Table 1-1 IMG-100 Technical Specifications

Specification	Definition
Operating voltage (HV range)	3 kv
Sensitivity	2 A/Torr nominal ± 20% @ 5 x 10 ⁻⁶ T
Measurement Range	1 mT to 5 x 10 ⁻⁹ Torr
Maximum Operating Temperature	150 °C, no cable, CFF metal gasket
Electrical Connector	SHV style, 5kV rated
Feedthrough/HV Seal	Glass compression seal
Ignition Time	< 5 seconds at pressures <1E-6 Torr
Material Exposed to the Vacuum	Stainless steel, Nickel alloy 52 and glass

Ordering Information

Table 1-2 lists the part numbers for the IMG-100.

Table 1-2 IMG-100 Parts

Part Number	Description
R0310301	IMG-100 NW-25
R0310302	IMG-100 NW-40
R0310303	IMG-100 2.75 CFF
R03113xxx	Cable, xxx is the length in feet

Fringe Field Contours

Figure 1-2 and Figure 1-3 represent fringe field contours.

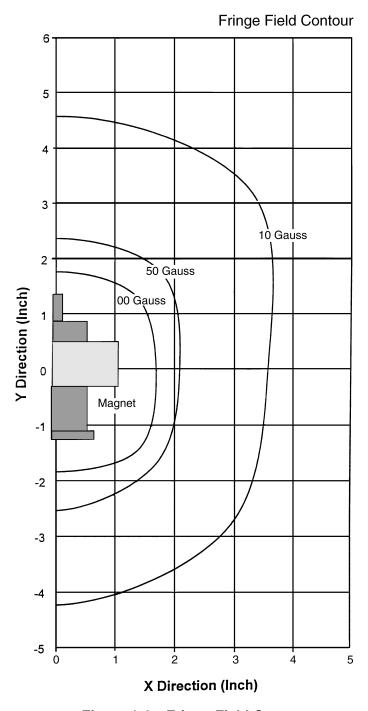


Figure 1-2 Fringe Field Contour

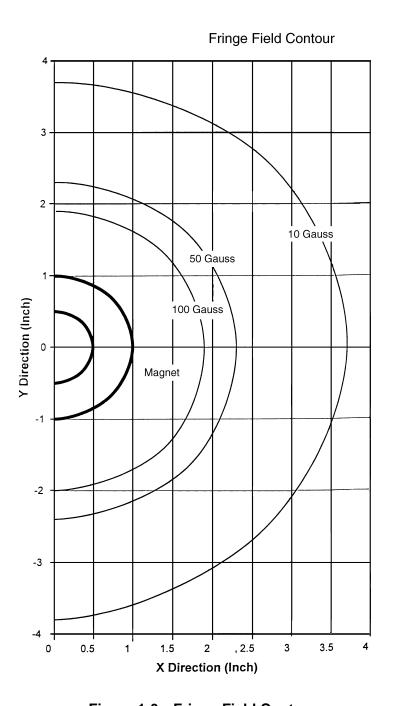
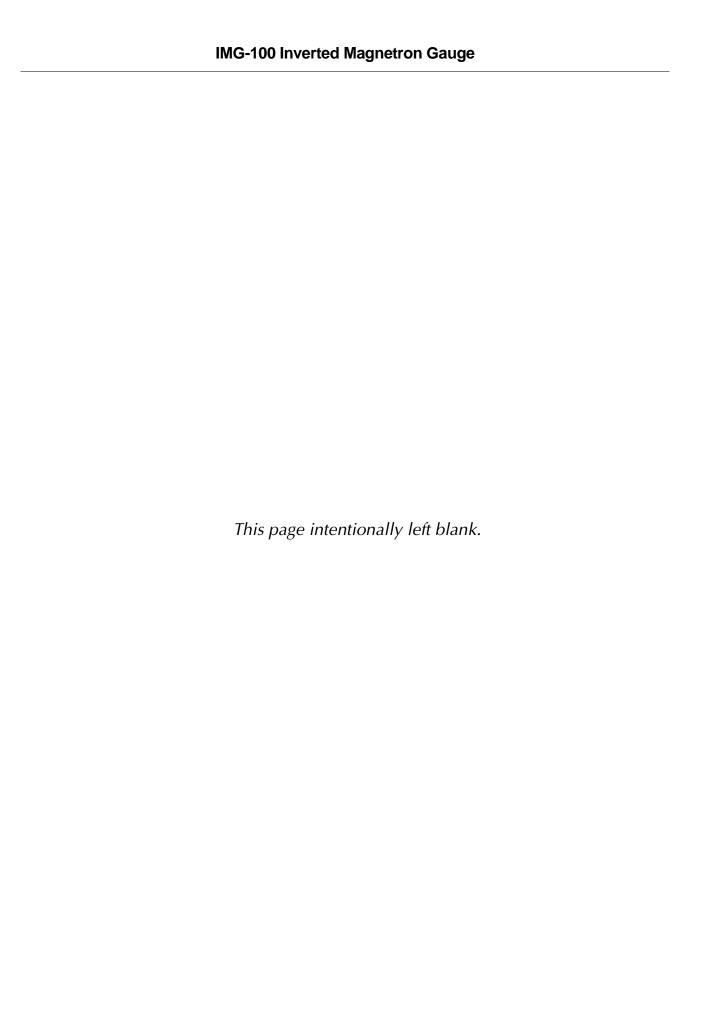


Figure 1-3 Fringe Field Contour





Vacuum Products Division Instructions for returning products

Dear Customer:

Please follow these instructions whenever one of our products needs to be returned.

- 1) Complete the attached Request for Return form and send it to Agilent Technologies (see below), taking particular care to identify all products that have pumped or been exposed to any toxic or hazardous materials.
- 2) After evaluating the information, Agilent Technologies will provide you with a Return Authorization (RA) number via email or fax, as requested.

Note: Depending on the type of return, a Purchase Order may be required at the time the Request for Return is submitted. We will quote any necessary services (evaluation, repair, special cleaning, eg).

- 3) Important steps for the shipment of returning product:
 - Remove all accessories from the core product (e.g. inlet screens, vent valves).
 - Prior to shipment, drain any oils or other liquids, purge or flush all gasses, and wipe off any excess residue.
 - If ordering an Advance Exchange product, <u>please use the packaging from the Advance Exchange to return the defective</u> product.
 - Seal the product in a plastic bag, and package product carefully to avoid damage in transit. You are responsible for loss or damage in transit.
 - Agilent Technologies is not responsible for returning customer provided packaging or containers.
 - Clearly label package with RA number. Using the shipping label provided will ensure the proper address and RA number
 are on the package. Packages shipped to Agilent without a RA clearly written on the outside cannot be accepted and will
 be returned.
- Return only products for which the RA was issued.
- 5) Product being returned under a RA must be received within 15 business days.
- 6) Ship to the location specified on the printable label, which will be sent, along with the RA number, as soon as we have received all of the required information. Customer is responsible for freight charges on returning product.
- 7) Return shipments must comply with all applicable **Shipping Regulations** (IATA, DOT, etc.) and carrier requirements.

RETURN THE COMPLETED **REQUEST FOR RETURN** FORM TO YOUR NEAREST LOCATION:

 Fax:
 00 39 011 9979 330

 Fax Free:
 00 800 345 345 00
 Fax:
 1 781 860 9252
 please visit our website for individual office information

 Toll Free:
 00 800 234 234 00
 Toll Free: 800 882 7426, Option 3
 office information

 vpt-customercare@agilent.com
 vpl-ra@agilent.com
 http://www.agilent.com



Vacuum Products Division Request for Return Form (Health and Safety Certification)

Please read important policy information on Page 3 that applies to all returns.

Compony Name:	TION		T	
Company Name:		Contact Name:		
Tel: Email:		Fax:		
Customer Ship To:		Customer Bill To:		
Europe only: VAT reg	. Number:		USA/Canada only: Taxab	le Non-taxable
) PRODUCT IDENTIFICA	TION			
Product Description	Agilent	P/N	Agilent S/N	Original Purchasing Reference
RADIOACTIVE MATERIA Call Agilent Technologi The equipment listed a HAS NO HAS PU	AL, OR MERCURY AT ies to discuss alterna bove (check one): OT pumped or been expose imped or been expose	TITS FACILITY. Actives if this require Exposed to any toxic ed to the following to	ement presents a problem. or hazardous materials. OR toxic or hazardous materials. If the story all materials to which produces to which which we will be produced to which which we will be	is box is checked, the following
			3 IOI ali iliateriais to willen produc	ct(s) pumped or was exposed:
	orrosive Reac	tive Flamm		ct(s) pumped or was exposed: ological Radioactive
☐Toxic ☐ Co				ological Radioactive
Toxic Co	as materials. Include p d at Agilent which is contant safe handling of the product us materials present in the p	product name, chen minated with a toxic or h ct, and is liable for any h	able Explosive Bi nical name, and chemical symbo azardous material that was not disclosed, arm or injury to Agilent employees as well	ological Radioactive I or formula: the customer will be held responsible for a
Toxic Co List all toxic/hazardou NOTE: If a product is received costs incurred to ensure the sexposure to toxic or hazardou Print Name:	d at Agilent which is contar safe handling of the produc us materials present in the	product name, cher minated with a toxic or h ct, and is liable for any ha product.	able Explosive Bi nical name, and chemical symbo azardous material that was not disclosed, arm or injury to Agilent employees as well	ological Radioactive I or formula: the customer will be held responsible for all as to any third party occurring as a result of
Toxic Co List all toxic/hazardou NOTE: If a product is received costs incurred to ensure the sexposure to toxic or hazardou Print Name: FAILURE INFORMATIO	d at Agilent which is contar safe handling of the produc us materials present in the A	product name, chen minated with a toxic or h ct, and is liable for any h product. authorized Signature	able Explosive Bi nical name, and chemical symbo azardous material that was not disclosed, arm or injury to Agilent employees as well	Radioactive I or formula: the customer will be held responsible for a as to any third party occurring as a result of
Toxic Co List all toxic/hazardou NOTE: If a product is received costs incurred to ensure the sexposure to toxic or hazardou Print Name: FAILURE INFORMATIO Failure Mode (REQUIRE	d at Agilent which is contain safe handling of the product us materials present in the ADN:	product name, chemminated with a toxic or het, and is liable for any he product. authorized Signature	able Explosive Bi nical name, and chemical symbo azardous material that was not disclosed, arm or injury to Agilent employees as well e: of failure terms):	Radioactive I or formula: the customer will be held responsible for a as to any third party occurring as a result of
Toxic Co List all toxic/hazardou NOTE: If a product is received costs incurred to ensure the sexposure to toxic or hazardou Print Name: FAILURE INFORMATIO	d at Agilent which is contain safe handling of the product us materials present in the part of the product of t	product name, chemminated with a toxic or het, and is liable for any he product. authorized Signature	able Explosive Bi nical name, and chemical symbo azardous material that was not disclosed, arm or injury to Agilent employees as well e: of failure terms):	Radioactive I or formula: the customer will be held responsible for al as to any third party occurring as a result of



Vacuum Products Division Request for Return Form (Health and Safety Certification)

Please use these Failure Mode to describe the concern about the product on Page 2.

TURBO PUMPS and TURBO CONTROLLERS

APPARENT DEFECT/MALFUNCT	ΓΙΟΝ	POSITION	PARAMETERS	
- Does not start	- Noise	- Vertical	Power:	Rotational Speed:
- Does not spin freely	- Vibrations	-Horizontal	Current:	Inlet Pressure:
- Does not reach full speed	-Leak	-Upside-down	Temp 1:	Foreline Pressure:
- Mechanical Contact	-Overtemperature	-Other:	Temp 2:	Purge flow:
- Cooling defective	-Clogging		OPERATING TI	ME:

ION PUMPS/CONTROLLERS

- Bad feedthrough	- Poor vacuum
- Vacuum leak	- High voltage problem
- Error code on display	- Other

LEAK DETECTORS

- Cannot calibrate	-No zero/high backround
- Vacuum system unstable	- Cannot reach test mode
- Failed to start	- Other

SCROLL AND ROTARY VANE PUMPS

- Pump seized	- Other
- Doesn't reach vacuum	- Over temperature
- Pump doesn't start	 Noisy pump (describe)

VALVES/COMPONENTS

- Main seal leak	- Bellows leak
- Solenoid failure	- Damaged flange
- Damaged sealing area	-Other

INSTRUMENTS

- Gauge tube not working	- Display problem
- Communication failure	- Degas not working
- Error code on display	- Other


DIFFUSION PUMPS

- Heater failure	- Electrical problem
- Doesn't reach vacuum	- Cooling coil damage
- Vacuum leak	- Other

Section 6) ADDITIONAL TERMS

Please read the terms and conditions below as they apply to all returns and are in addition to the Agilent Technologies Vacuum Product Division — Products and Services Terms of Sale.

- Customer is responsible for the freight charges for the returning product. Return shipments must comply with all
 applicable Shipping Regulations (IATA, DOT, etc.) and carrier requirements.
- Customers receiving an Advance Exchange product agree to return the defective, rebuildable part to Agilent Technologies
 within 15 business days. Failure to do so, or returning a non-rebuildable part (crashed), will result in an invoice for the
 non-returned/non-rebuildable part.
- Returns for credit toward the purchase of new or refurbished Products are subject to prior Agilent approval and may incur
 a restocking fee. Please reference the original purchase order number.
- Units returned for evaluation will be evaluated, and a quote for repair will be issued. If you choose to have the unit
 repaired, the cost of the evaluation will be deducted from the final repair pricing. A Purchase Order for the final repair price
 should be issued within 3 weeks of quotation date. Units without a Purchase Order for repair will be returned to the
 customer, and the evaluation fee will be invoiced.
- A Special Cleaning fee will apply to all exposed products per Section 4 of this document.
- If requesting a calibration service, units must be functionally capable of being calibrated.



Agilent Technologies

Vacuum Product Division

United States & Canada

Agilent Technologies Vacuum Products Division 121 Hartwell Avenue Lexington, MA 02421 USA Tel: +1 781 861 7200 Toll-Free: +1 800 882 7426

Fax: +1 871 860 5437

Benelux

Agilent Technologies
Vacuum Products Division
Herculesweg 8
4338 PL Middelburg
THE NETHERLANDS
Tel: +31 118 671570
Fax: +31 118 671569

China

Agilent Technologies
Vacuum Products Division
Room 1648
Central Tower South Wing
Beijing Junefield Plaza
No. 10 XuanWuMenWai Street
Beijing 100052 P.R. CHINA
Tel.: +86 (10) 6310 8550
Toll-Free: 800 820 6556
Fax: +86 (10) 6310 0141

France

Agilent Technologies
Vacuum Products Division
7 avenue des Tropiques
Z.A. de Courtaboeuf - B.P. 12
91941 Les Ulis cedex FRANCE
Tel.: +33 (0) 1 69 86 38 84
Fax: +33 (0) 1 69 86 29 88

Germany & Austria

Agilent Technologies
Vacuum Products Division
Alsfelder Strasse 6
Postfach 11 14 35
64289 Darmstadt GERMANY
Tel.: +49 (0) 6151 703 353

Fax: +49 (0) 6151 703 302

India

Agilent Technologies Vacuum Product Division 205-A, "A" wing of Galleria, 2nd floor, Hiranandani Gardens, Powai, Mumbai-400 076, India Tel.: +91 22-2570 8595 / 8597 Fax: +91 22- 2570 8599

Italy

Agilent Technologies
Vacuum Products Division
via F.Ili Varian 54
10040 Leini, (Torino) ITALY
Tel.: +39 011 997 9111
Toll-Free: 00 800 234 234 00
Fax: +39 011 997 9350

Japan

Agilent Technologies
Vacuum Products Division
Sumitomo Shibaura Building 4-16-36
8th Floor
4-16-36 Shibaura Minato-ku
Tokyo 108 JAPAN
Tel.: +81 3 5232 1253
Toll-Free: 0120 655 040
Fax: +81 3 5232 1710

Korea

Agilent Technologies
Vacuum Products Division
Shinsa 2nd Bldg. 2F 966-5
Daechi-dong
Kangnam-gu, Seoul
KOREA 135-280
Tel.: +82 2 3452 2452
Toll-Free: 080 222 2452
Fax: +82 2 3452 2451

Mexico

Agilent Technologies Vacuum Products Division Concepcion Beistegui No 109 Col Del Valle C.P. 03100 MEXICO, D.F.

Tel.: +52 5 523 9465 Fax: +52 5 523 9472

Southeast Asia

Agilent Technologies Vacuum Products Division South East Asia (SEA) - Alex Ho H/P: +601 2213 1253 Fax: +603 6733 8121

Singapore

Agilent Technologies Vacuum Products Division Singapore Unit 10-04 Helios Biopolis @ one-north 11 Biopolis Way, 138667 Singapore

H/P.: +65 92364988 Fax: +65 64789603

Taiwan

Agilent Technologies Vacuum Products Division 14F-6, No. 77, Hsin Tai Wu Road, Sec. 1 Hsi chih, Taipei Hsien, Taiwan, R.O.C.

Tel.: +886 2 2698 9555 Toll Free: 0800 051 342 Fax: +886 2 2698 9678

UK & Ireland

Agilent Technologies Vacuum Products Division 6 Mead Road Oxford Industrial Park Tel.: +44 (0) 1865 291570

Fax: +44 (0) 1865 291571



